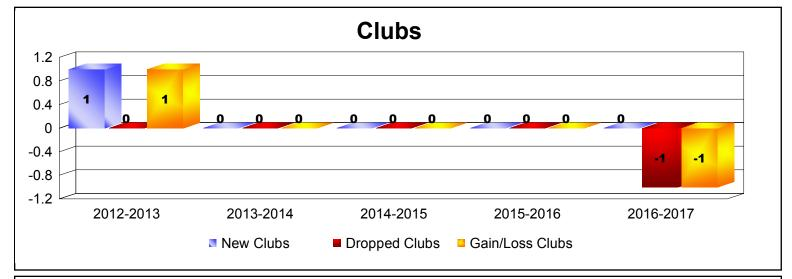
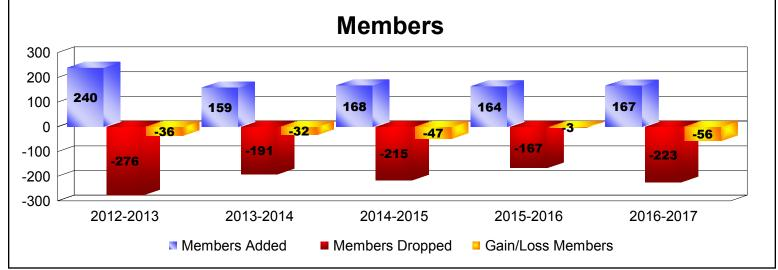
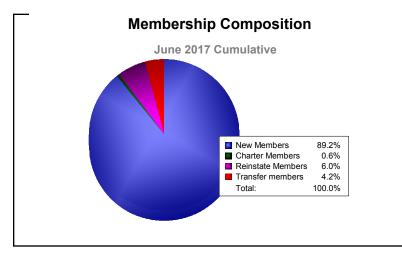
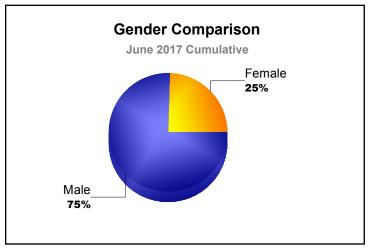
District 13 OH5 As of June 2017 Cumulative

Year	New Clubs	Dropped Clubs	Gain/ Loss Clubs	New Members	Charter Members	Reinstate Members	Transfer Members	Total Member Added	Total Members Dropped	Gain/ Loss Members
2012-2013	1	0	1	165	29	16	30	240	-276	-36
2013-2014	0	0	0	143	1	8	7	159	-191	-32
2014-2015	0	0	0	149	1	6	12	168	-215	-47
2015-2016	0	0	0	151	1	3	9	164	-167	-3
2016-2017	0	-1	-1	149	1	10	7	167	-223	-56
Average	0	0	0	151	7	9	13	180	-214	-35









MBR0065 Page 1 of 1 7/21/2017 12:51:59PM